### DATA SHEET. Model: TL-230P.

Self-contained emergency luminaire with maintained and non-maintained functioning mode of the Tabled Series.





### Description

Self-contained emergency luminaire for surface mounting, recessed mounting through a spring kit or flush mounting through a flushing frame.

Illumination by means of an extra-flat LED tablet which is adjustable in 7 different angles. Breakthrough design with transparent, soft opal (-8%) or strong opal (-30%) diffuser.

### **Technical characteristics**

40 x LED White 5,700 K Lamp in emergency 40 x LED White 5,700 K Lamp in maintained Flux in emergency 235 lm

165 lm Flux in maintained Charge indicator LED 1 x LED green

Autonomy

Supply voltage 230 Vac - 50 Hz

 $0 \div 40^{\circ}C$ Operation temperature Mains power maintained 4.3 W Mains power emergency 2.0 W

**Battery** 

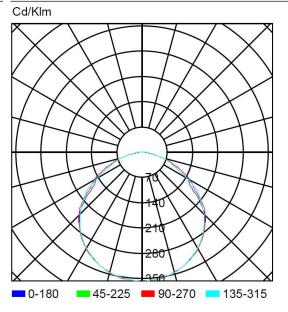
Ni-Cd (HT) 2.4 V – 1.5 Ah Remote controllable Yes (TL-300)

IP44 - IK04 **Protection rating Electrical insulation** Class II

Applicable legislation CE marking (93/68/CEE):

> 2014/35/EU 2014/30/EU 2011/65/EU

### **Photometric curve**



DATA SHEET. Model: TL-230P \_ Rev. 01 (March 2024)



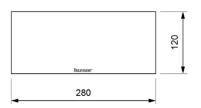


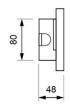


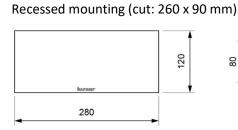


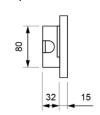
### **Dimensions**

## Surface mounting

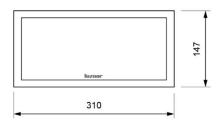


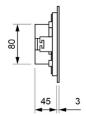






Flush mounting (cut: 292 x 130 mm)





# **Orientation capacity**

Unique performance on the market due to the ability to direct the light beam at 7 angles ( $0^{\circ}$  -  $15^{\circ}$  –  $30^{\circ}$  –  $45^{\circ}$  –  $60^{\circ}$  –  $75^{\circ}$  –  $90^{\circ}$ ) as long as the emergency luminaire is not recessed or flushed.















DATA SHEET. Model: TL-230P \_ Rev. 01 (March 2024)



